

GUIDE FOR ENROLMENT RENEWAL

1. Access your personal area on the student's portal (https://unicamillus-studenti.gomp.it/Home) and follow the path "Career">"Enrolment Renewal".



- 2. The system will show you the information regarding the degree course in which you are enrolled. Scrolling down, you will find the "Declarations" section.
 - 2.b **EXTRA UE STUDENTS** cannot benefit from the remodulation of taxes deriving from the ISEE-U declaration, therefore you can skip this following step.
 - 2.b **FOR EU STUDENTS ONLY**: In accordance with the Taxes and Contributions Regulation of reference, if you desire to benefit from tax remodulation according to your personal ISEE-U, you will have to click on the pencil icon on the right of the section "DICHIARAZIONE ISEE" and give your consent to access the INPS database.



The system will query the INPS database and will automatically remodulate the taxes according to the Regulation for Taxes and Contribution of referral.

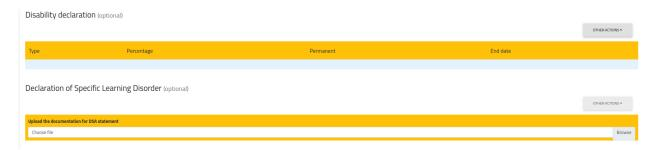
1



N.B. We remind all *EU* students that, in order for the remodulation to happen, you will have to present an ISEE declaration valid for the right to University education (ISEE-U). If the declaration is not valid for this right, the data will not be acquired.

We also remind students that it is necessary that the ISEE-U declaration is already calculated and registered in the INPS database by November 30th.

3. In the "Declarations" section you can also upload any certificate regarding eventual disabilities and/or SLDs (Specific Learning Disorders). We remind you that these declarations do not imply any tax remodulation.

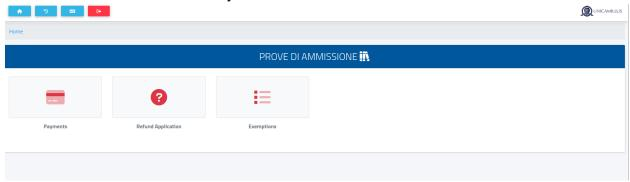


- 4. The last information shown in the page will be a summary of the annual fees and their deadline.
- 5. You can now forward the renewal request clicking on the button on the right "Confirm".
- 6. At this point, the system will generate a formal request of renewal, which you will have to confirm by clicking on the button "Confirm" on the bottom right corner of the page. Once the application has been sent, the system will generate a renewal receipt that you can download.





7. In order to finalize your enrolment go back to the Homepage and follow the path "Taxes and contributions" > "Payments".



8. In the "Payments" section you can verify the instalments due for the academic year and pay them by ticking the box at its left and choosing the method of payment.

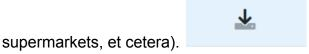


8.a If you click on the button "PagoPA", you will be redirected to the PagoPA website, where you will be able to pay via PayPal, Satispay, credit/debit card, or



by inserting the data relating to your bank account.

8.b If you click on the button on the right the system will generate a PDF file containing the CBILL bulletin with all the information that will make it possible for you to pay the tuition fees either from home-banking apps, or in any licensed facility in Italy (bank office, post office, tobacco shops, newsstands,





- 9. The last step is to upload the copy of the payment of the regional tax, that must be paid to LazioDiSCo. The file must be uploaded in the section "Enrolment and Admission">"Three-year and Single-Cycle Degrees">"Upload enrolment file".
- 10. Once the payments and upload have been made, the enrolment renewal is officially completed.

SHOULD YOU ENCOUNTER ANY KIND OF PROBLEMS, PLEASE CONTACT US AT REGISTRAR'S OFFICE BY CALLING +39 06400640 OR VIA EMAIL AT office@unicamillus.org.